

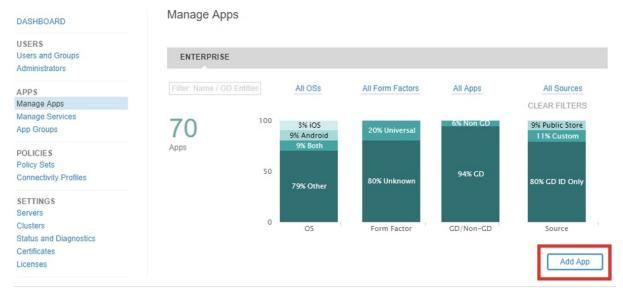
Add Movius for BlackBerry to BlackBerry Control

Last Modified on 03/09/2023 10:48 am EST

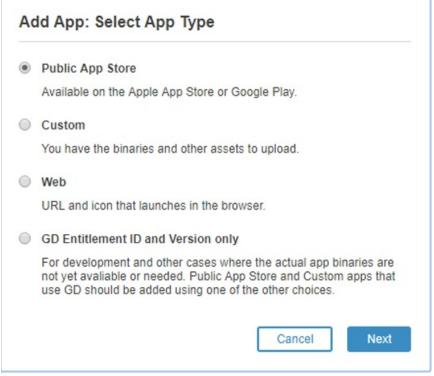
If the Movius for BlackBerry app doesn't appear automatically in your organization, you may need to add it to your Control server from the public store.

Add Movius for BlackBerry to BlackBerry Control Server

1. Go to Manage Apps and click Add App.

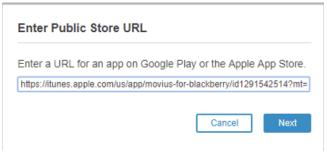


2. Select Public App Store.



3. Enter Public Store URL: https://apps.apple.com/us/app/movius-for-blackberry/id1291542514 and click **Next**.





4. Click Add App.

