

Calls - MultiLine for Intune iOS

Last Modified on 12/05/2023 1:02 pm EST

Read on to learn about making calls in mobile applications.

Overview

There are multiple ways to place a call in MultiLine: from the **Keypad**, from the **Recents** tab, from **Click-to-Dial**, and from your **Contacts** list.

Before you start

- Your organization may enable or disable certain functions, including:
 - Calling, Data/Minutes mode, or WiFi calling
 - Call forwarding or Call handling
 - Call recording
- If you have questions about what functions are enabled, contact your IT group for assistance.

Make a Call from the Keypad

You can dial numbers with the MultiLine keypad.

1. Go to your Keypad screen in the navigation bar at the bottom of your screen.




2. If you see the toggle next to the **Call** icon, you can choose whether to <u>make the call over Data</u> or <u>Minutes</u> (<u>https://help.moviuscorp.com/help/understanding-your-call-settings</u>) by tapping the toggle.



3. Begin dialing the number.





4. You can tap any matches that appear from your contacts to autocomplete dialing their number.

Make a call from Contacts

You can call contacts from your contact list.

1. Go to your **Contacts** screen in the navigation bar at the bottom of your screen.

ς.		٢		\bigotimes
Calls	Messages	Contacts	Keypad	Settings

2. Select a contact. You can use the **Search** bar to find the contact if needed.



ę	9:41	1	?
Q	Search		Cancel
А			A
AI	Alexander Valley		B
(F)	Anderson Valley		D E F
At	Atlas Peak		G H
В			l J
	Bennett Valley		K L M
С			N 0
С	Calistoga		P
Ch	Chalk Hill		Q R S
D			T U
Di	Diamond Mountain		v w
0	Carol Valley		x Y Z
F			Z
Ø	Franklin Range		
Calls	Messages Contacts	Keypad	Settings

3. Tap the phone icon to make the call.

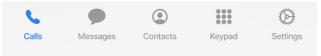


9:41		'II S	,
Contacts			Edit
Anderso		еу	
Work 987 654 321	0	•	C
Mobile 123 456 789	٥	•	C
Work Username@domain.com			
Work 313 Kozev Ridge Golsby CA 1234 America			
Add to Favorites			
Block Contact			

Call someone back from Calls

You can call someone back who you've recently had a call or missed call with.

1. Go to your **Calls** tab in the navigation bar at the bottom of your screen.



2. Select the blue "i" (i) icon to reveal details about that call.



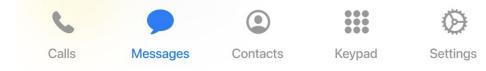
9:41				?	
			US		
Clear	All	Ν	lissed	Done	
Calls	5				
Q Searc	ch				
John Sm 🏹 Mobile	ith		12:30	DAM i	
+1 987 6			Yeste	erday i	
Hubert W	/olfeschle	gelst	Yeste	erday 🚺	
Jane Doe	•		Yeste	erday i	
+1 123 4!			Мо	nday i	
John Smi 🔮 Home	ith		Mo	nday i	
Andersor	n Valley		Su	nday 🚺	
Joe Bloke	e		Su	nday i	
Calls	Messages	Contacts	Keypad	Settings	

3. Select the number or contact name to make a call.

Make a call from Messages

You can call someone directly from a messages conversation or voicemail message

Go to your **Messages** tab in the navigation bar at the bottom of your screen.



From SMS or instant message

- 1. Select a message.
- 2. Select the **Call** icon in the upper right of the screen.



9:4	1	all 🗢 🔳
<	Anderson Valley	• ③
vel f Sag rhor ven vita Lao	icenas accumsan lacus acilisis volutpat est. Ittis nisl rhoncus mattis ncus. Condimentum id enatis a condimentum e sapien pellentesque. reet sit amet cursus sit et dictum sit.	
	31 January 12:59 am	
		H

From voicemail message

- 1. Select a voicemail message.
- 2. Select the **Call** icon.



Click-to-Dial

Read on to learn about Click-to-Dial.

Notice to iOS users: If you're facing issues dialing conference codes, please upgrade to the latest version of iOS. <u>See this bulletin C (https://help.moviuscorp.com/help/click-to-dial-support-on-ios-154)</u> for more information.

What is Click-to-Dial?

The Click-to-Dial feature automatically detects and renders phone numbers as links, and allows users to simply click the link to initiate a call using MultiLine. This includes calling contacts, numbers in emails and other apps, and conference bridges.

For conference bridges, Click-to-Dial allows users to avoid dialing lengthy numbers and PINS, because with a single click, MultiLine apps dials the number, characters (including # or *) and additional digits in the dial string, such as Conference Codes and PINS.

How do I use Click-to-Dial?

When you see a clickable phone number or conference number, simply click the link. The dialer will pre-populate with number and then you need only tap the **Call** icon to place the call.